


INSTRUCTIONS:

- 1. Cut out squares 1-4.
- 2. Tape 4 squares together to complete the 12"x12" pattern sheet.




1





INSTRUCTIONS:

- 1. Cut out squares 1-4.
- 2. Tape 4 squares together to complete the 12"x12" pattern sheet.




2






INSTRUCTIONS:

- 1. Cut out squares 1-4.
- 2. Tape 4 squares together to complete the 12"x12" pattern sheet.









INSTRUCTIONS:

- 1. Cut out squares 1-4.
- 2. Tape 4 squares together to complete the 12"x12" pattern sheet.

