


## Peaceful Garden by Donna Dewberry (page 1/4)

The pattern for this design will need to be pieced together before transferring to the surface. Piece the pattern together by cutting along the dotted lines on pages 1, 2, 3 and 4. Tape the four pieces together to complete the pattern. The completed design is found to the right of the page.

Transfer this design using artist transfer paper.









## Peaceful Garden by Donna Dewberry (page 2/4)

The pattern for this design will need to be pieced together before transferring to the surface. Piece the pattern together by cutting along the dotted lines on pages 1, 2, 3 and 4. Tape the four pieces together to complete the pattern. The completed design is found to the right of the page.

Transfer this design using artist transfer paper.








## Peaceful Garden by Donna Dewberry (page 3/4)

The pattern for this design will need to be pieced together before transferring to the surface. Piece the pattern together by cutting along the dotted lines on pages 1, 2, 3 and 4. Tape the four pieces together to complete the pattern. The completed design is found to the right of the page.

Transfer this design using artist transfer paper.







## Peaceful Garden by Donna Dewberry (page 4/4)

The pattern for this design will need to be pieced together before transferring to the surface. Piece the pattern together by cutting along the dotted lines on pages 1, 2, 3 and 4. Tape the four pieces together to complete the pattern. The completed design is found to the right of the page.

